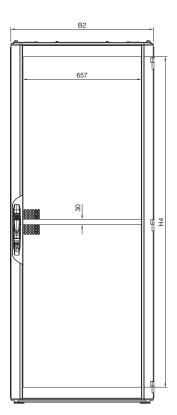
# IT infrastructure

# IT rack systems

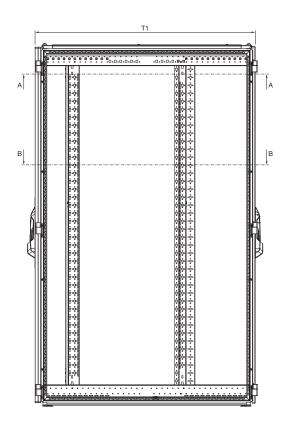
## **Network/server racks VX IT**

with vented doors, with 482.6 mm (19') mounting angles, standard, W 800 x D 1200 mm

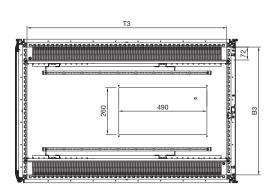
Front view



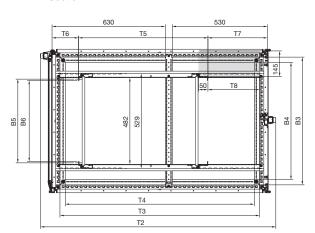
Side view



Section A - A



Section B - B



# IT infrastructure

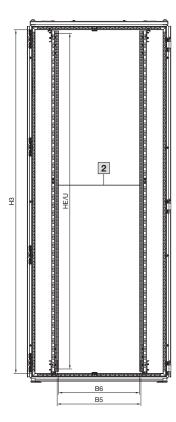
### IT rack systems

### Network/server racks VX IT

with vented doors, with 482.6 mm (19") mounting angles, standard, W 800 x D 1200 mm

Rear view 296 296 12 되

Front view without doors



B1 = Overall width without side panels

= Width of front door

= Clearance of enclosure frame

= Clearance base opening (footprint of frame excluding levelling feet, inner edge)

= Mounting dimension 19" = Clearance within the 482.6 mm (19") В6

mounting level
= Footprint of levelling feet
(attached to the base frame) B7

= Footprint of levelling feet

(attached to the frame corner pieces)

В9 = Footprint of frame excluding levelling feet, outer edge

H1 = Overall height

= Clearance of enclosure frame

H4 = Height of vented area, front door

H5 = Height of vented area, rear door

= Overall depth without handles

= Overall depth with handles T2

= Clearance of enclosure frame

T4

T5

 Clearance base opening
 Distance between 482.6 mm (19") mounting levels
 Clearance in front of 482.6 mm (19") mounting level
 Clearance behind 482.6 mm (19") mounting level T6

T8 = Distance between frame and 482.6 mm (19")

mounting level, rear

= Footprint of levelling feet Т9 (attached to the base frame)

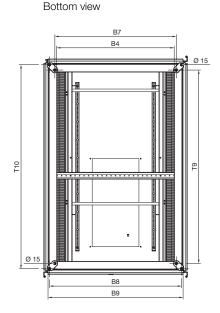
T10 = Footprint of levelling feet

(attached to the frame corner pieces)

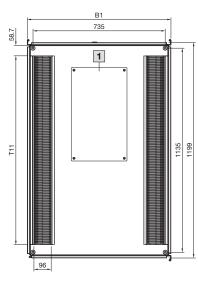
T11 = Depth of brush strip

1 Cut-out for fan mounting plate 5502.010

2 Shipping brace (to be removed once the components are installed)



Top view



- With fitted side panels, the overall width B1 is increased by 9 mm
- Depending on the baying connector, the distance
- between bayed enclosures is either 1 or 3 mm
- Clearance for PDU:

Depth = T8 + 50 mm/width = 145 mm

Model no. DK	U	Width dimensions mm								Height dimensions mm				Depth dimensions mm											
		B1	B2	ВЗ	B4	B5	B6	B7	B8	B9	H1	НЗ	H4	H5	T1	T2	T3	T4	T5 <sup>3)</sup>	T6 <sup>1)</sup>	T7 <sup>2)</sup>	T8	T9	T10	T11
5311.116	42	799	793	711	652	465	451	675	735	751	2017.5	1911	1838	1826	1225	1309	1111	1052	720	147.5	331.5	287.5	1075	1135	1050
5316.116	47	799	793	711	652	465	451	675	735	751	2217.5	2111	2038	2026	1225	1309	1111	1052	720	147.5	331.5	287.5	1075	1135	1050

<sup>&</sup>lt;sup>1)</sup> Min. distance 42.5 mm <sup>2)</sup> Min. distance 41.5 mm <sup>3)</sup> Max. distance 1115 mm