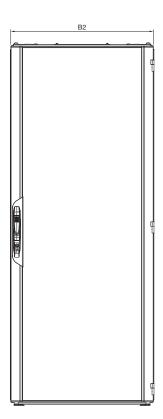
IT infrastructure

IT rack systems

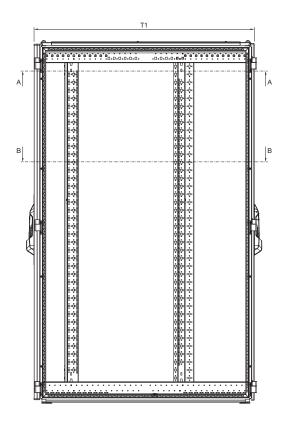
Network/server racks VX IT

with glazed door, with 482.6 mm (19 $^{\circ}$) mounting angles, standard, W 800 x D 1200 mm

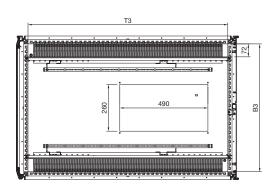
Front view



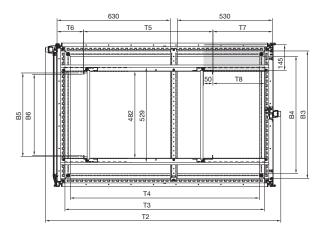
Side view



Section A - A



Section B - B




IT rack systems

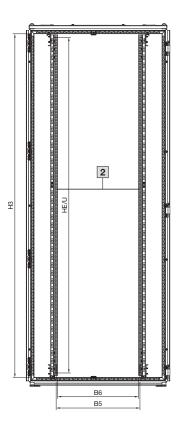
Network/server racks VX IT

with glazed door, with 482.6 mm (19') mounting angles, standard, W 800 x D 1200 mm

Rear view

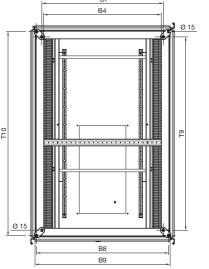
Front view without doors

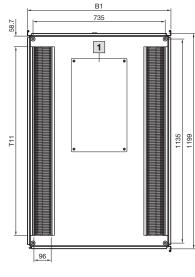




Bottom view

Top view





B1 = Overall width without side panels

= Width of front door

= Clearance of enclosure frame

= Clearance base opening (footprint of frame excluding levelling feet, inner edge)

= Mounting dimension 19" = Clearance within the 482.6 mm (19") В6

mounting level
= Footprint of levelling feet
(attached to the base frame) B7

В8 = Footprint of levelling feet

(attached to the frame corner pieces)

В9 = Footprint of frame excluding levelling feet, outer edge

H1 = Overall height

= Clearance of enclosure frame

= Overall depth without handles

= Overall depth with handles T2

= Clearance of enclosure frame

= Clearance base opening = Distance between 482.6 mm (19") mounting levels

= Clearance in front of 482.6 mm (19") mounting level = Clearance behind 482.6 mm (19") mounting level T6

T7

= Distance between frame and 482.6 mm (19") T8 mounting level, rear

= Footprint of levelling feet

(attached to the base frame) T10 = Footprint of levelling feet

(attached to the frame corner pieces)

T11 = Depth of brush strip

1 Cut-out for fan mounting plate 5502.010

2 Shipping brace (to be removed once the components are installed)

Note:

With fitted side panels, the overall width B1 is increased by 9 mm.

Depending on the baying connector, the distance between bayed enclosures is either 1 or 3 mm

Clearance for PDU:

Depth = T8 + 50 mm/width = 145 mm

Model no. DK	U	Width dimensions mm									Height dime		Depth dimensions mm										
		B1	B2	ВЗ	B4	B5	B6	B7	B8	B9	H1	H3	T1	T2	ТЗ	T4	T5 ³⁾	T6 ¹⁾	T7 ²⁾	T8	T9	T10	T11
5311.126	42	799	793	711	652	465	451	675	735	751	2017.5	1911	1225	1309	1111	1052	720	147.5	331.5	287.5	1075	1135	1050

¹⁾ Min. distance 42.5 mm ²⁾ Min. distance 41.5 mm ³⁾ Max. distance 1115 mm